#### 2024 ITF Taekwon-Do B C C U P

#### **COACHES - How to:**

- 1. Create a Club account on SportData
- 2. Register Individual competitors
- 3. Register Coaches and Photographers
- 4. Register Team competitors
- 5. Register Full-Time Umpires
- 6. Delete entries to the event
- 7. Pay entry fees
- 8. Prepare and send in Consent and Data Protection forms

#### \*\*\*AFTER REGISTRATION - <u>COACH must</u> send Consent and Data Protection Forms\*\*\*

Competitors cannot participate in the event unless their Consent form is filed with the Tournament Director by the Registration Deadline.

- 1. Download the "Declaration of Consent and Data Protection" form from the event "Downloads" page.
- Have each competitor/parent fill one in with <u>clear</u> printing and sign.
- 3. Scan or photograph the form, give it a filename that includes the competitor name.
- 4. Collect <u>all your forms</u> together and send by email to ITF of BC Tournament Director at: <u>tournament@itfofbc.org</u>
- 5. Deadline is May 25, 2024 @ 23:00 Pacific Daylight time.

NOTE: Coaches are responsible for this – <u>do not</u> ask your competitors to send their own forms individually or they will be rejected.

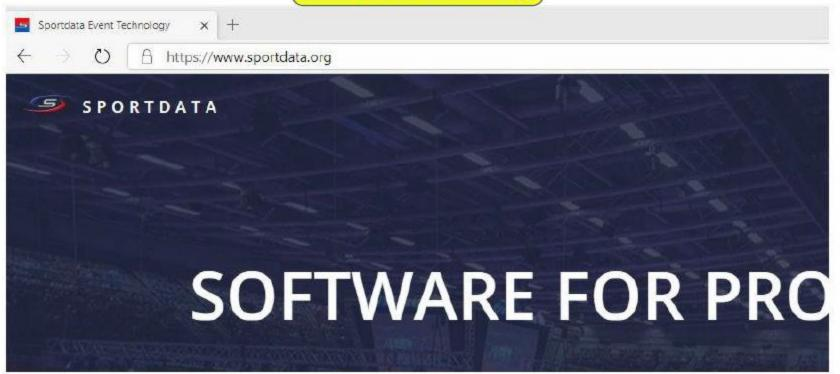
# 1. Create a Club Account along with a list of your competitors.

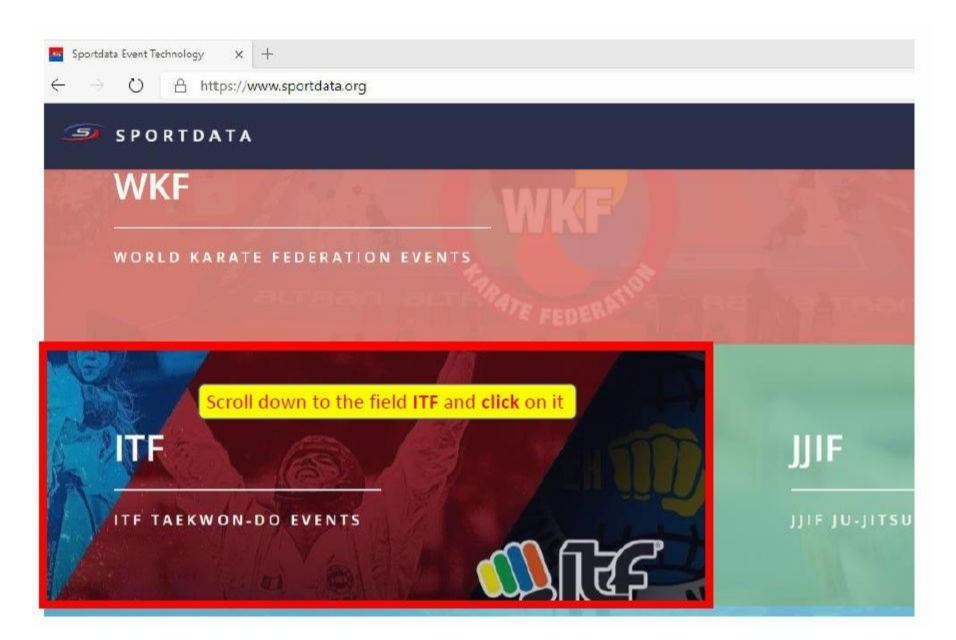
NOTE: If you already have a Club Account from a previous tournament, you can use that to register for this event. Log into that account now and skip to Item #2.

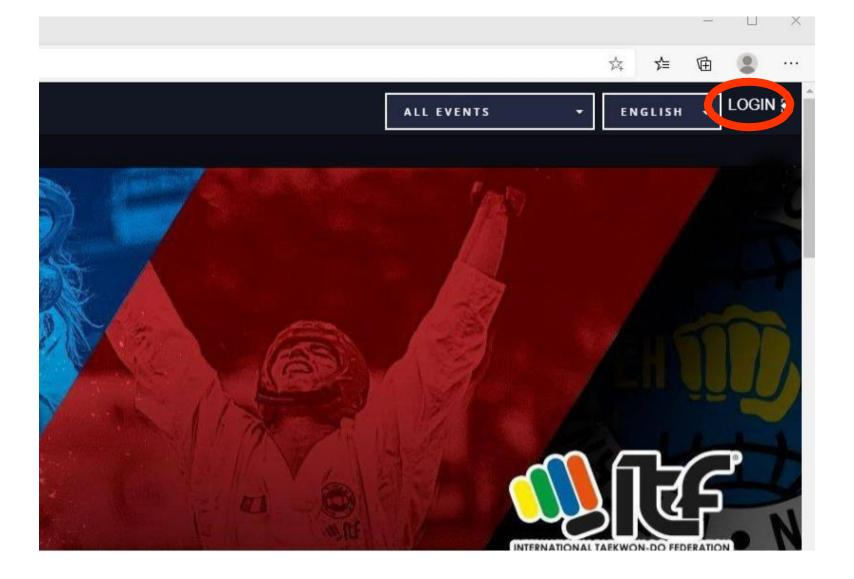
NOTE: If you are using an existing Club Account, be sure you update your competitors' rank, height and weight.

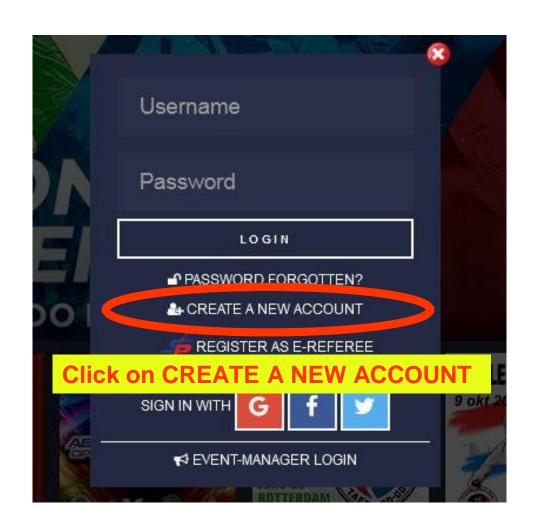
If you create a new Club account now, you can use this account and competitors to enter future events that are hosted on SportData.

Open Sportdata Website www.sportdata.org









#### ADD/EDIT REGISTRAR

#### 4 Individual/Team/Club Login Registration

You want to add entries but do not yet have an account?

Get the chance to register online now! With your account registered you can register athletes ea

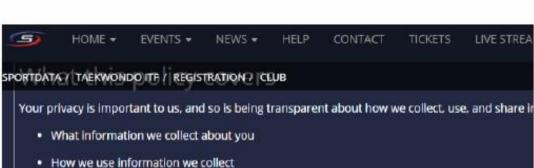
Fields marked with \* have to be filled out.

Account Ty

- O Club/Team/Federation/Organization
- Individual Competitor
- Individual Coach
- Individual Referee
- Individual Official

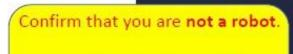






- · How we share information we collect
- · How we transfer information we collect internationally
- · How we store and secure information we collect
- · How to access and control your information

This Privacy Policy covers the information we collect about you when you use our products or s



Confirm the General Terms.

Click on SAVE






ADD/EDIT REGISTRAR

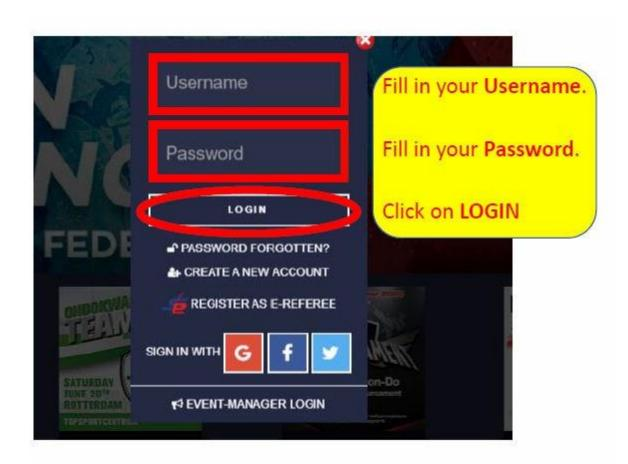
Your account has been created successfully.

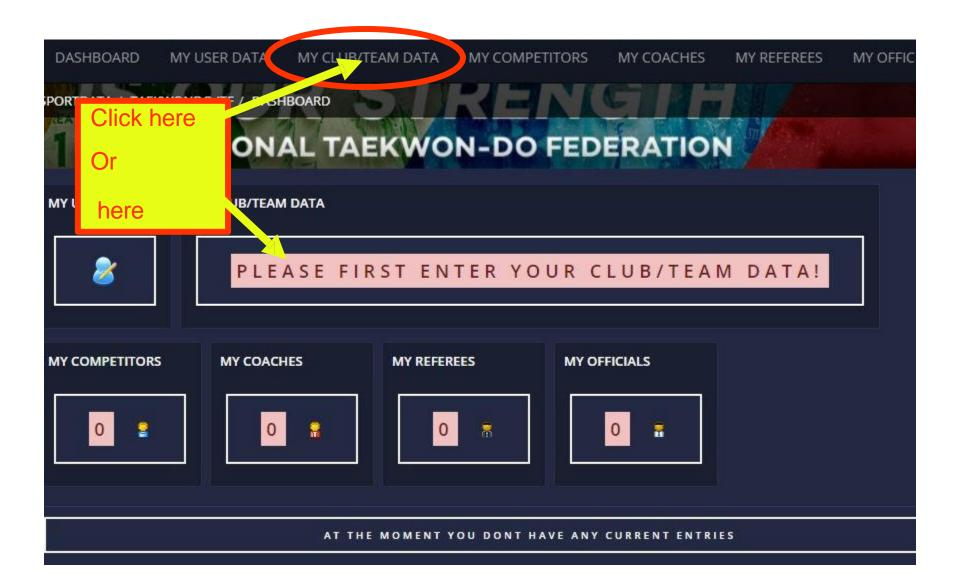
An activation email has been sent to your address.

Follow the link to activate your account. It can happen, that your email provider handles the activation email as spam. If you do not receive the email within the next 30 minutes, please contact the SET team.

You will receive an email from the SportData system. Click on the link in the email to confirm your email address.

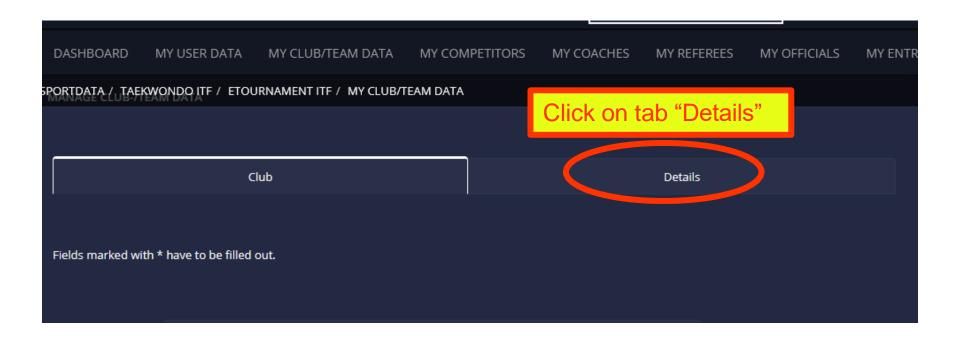


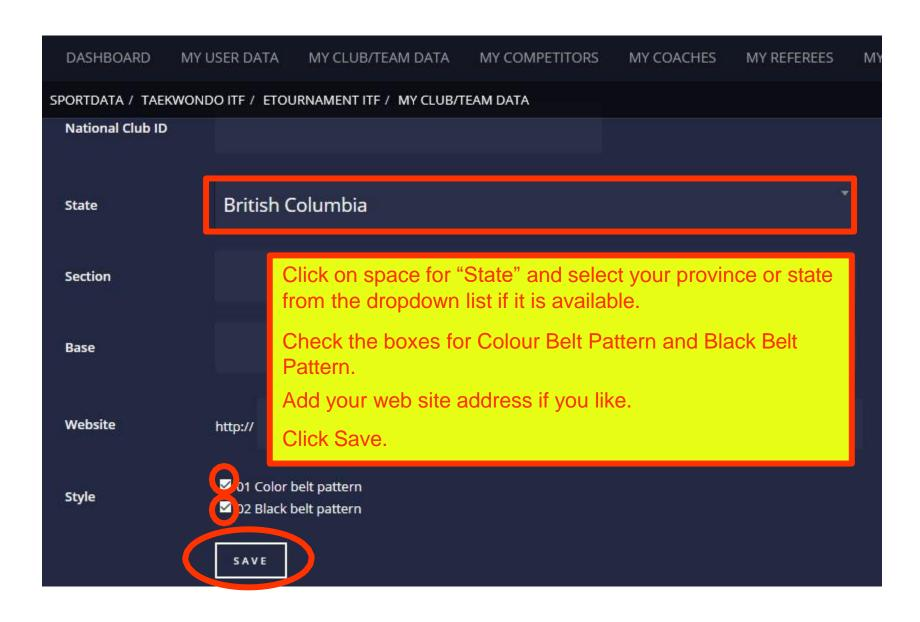








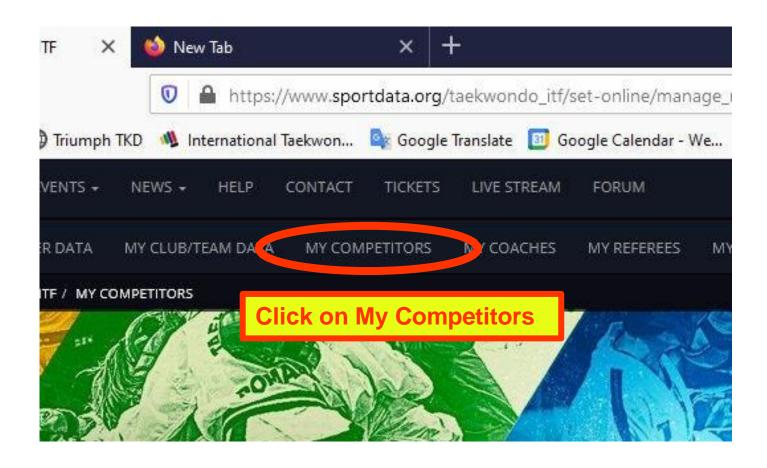


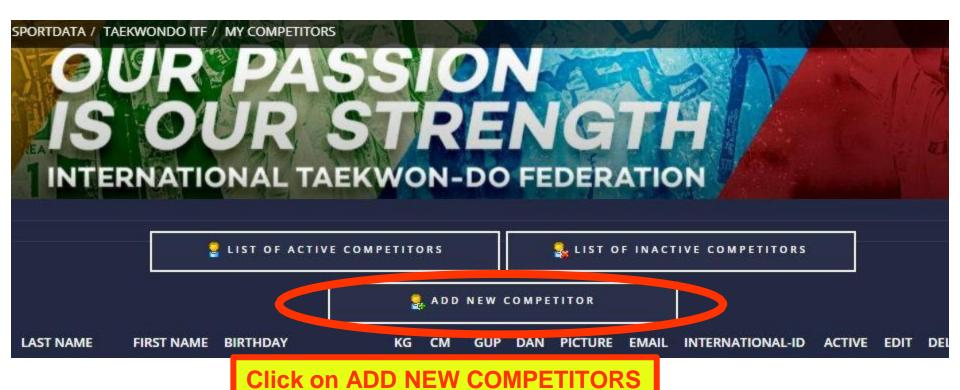


### Now add Information for Competitors, Coaches and Umpires to your Club Account

NOTE: You may already have competitors in your club account from previous events. Make sure to edit their information so that rank and weight are correct.

#### **Add Competitors to Club Account**

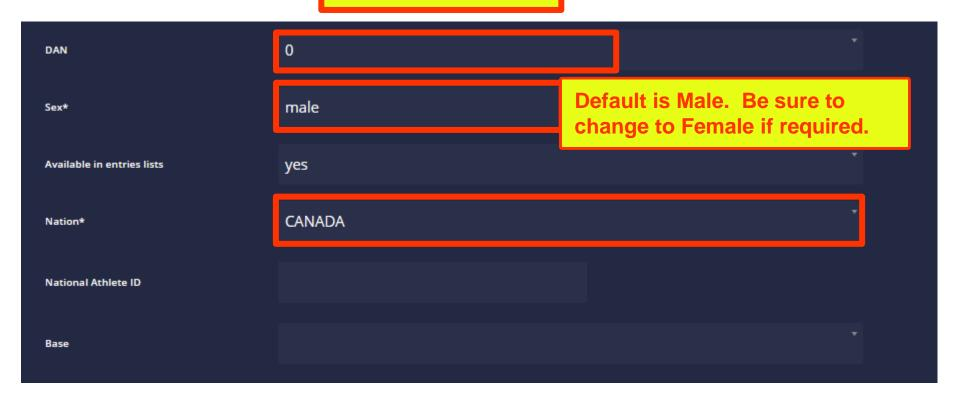




#### FOR EACH COMPETITOR:



#### Fill in these fields



You must enter International ID. This is the 6 digit number from the Black Belt card.

For Colour Belts enter "NA"



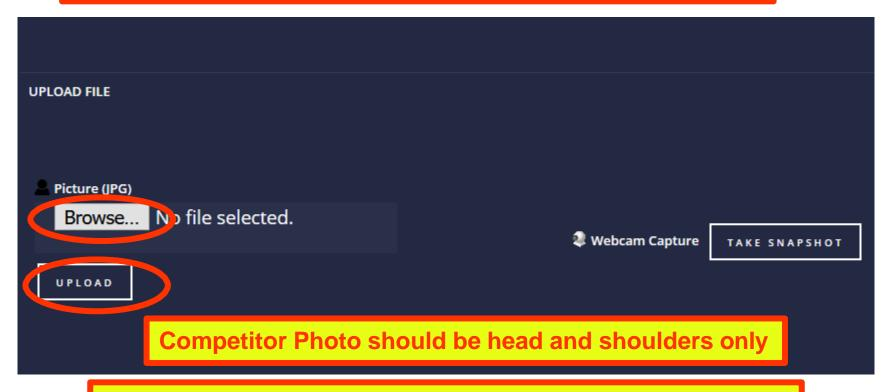


#### After saving, this page will show.

#### Next you must add the photo of your competitor

SPORTDATA / TAEKWONDO ITF / MY COMPETITORS
Your data has been saved successfully.
Plese upload now a PHOTO for this participant (see below).
ADD/EDIT COMPETITOR
previous page
Fields marked with * have to be filled out.

Scroll down through your competitor's information page to the bottom where you will see this.



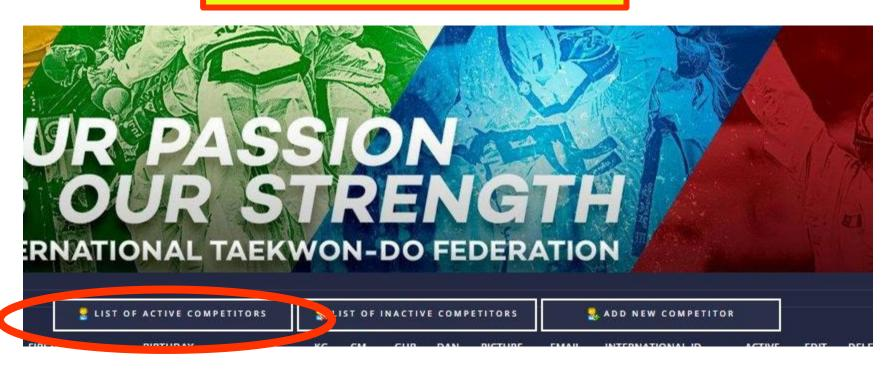
Click on "Browse"

Navigate to the correct photo of your competitor, select that photo and enter.

Click on "Upload" – done!

Now repeat for all competitor names. You can add more this way any time.

Show a list of your Club competitors.

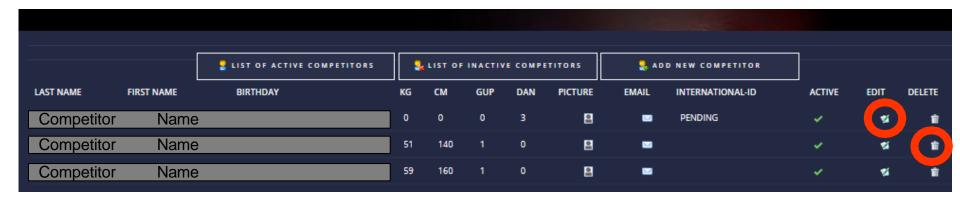


Shows a list of your Club competitors.

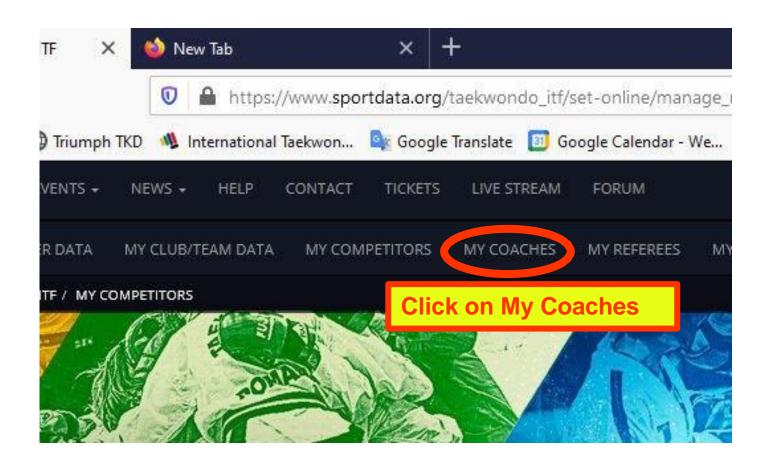
You can edit their information (change rank, weight, add International numbers, photos, etc.) Click on the edit button at right.

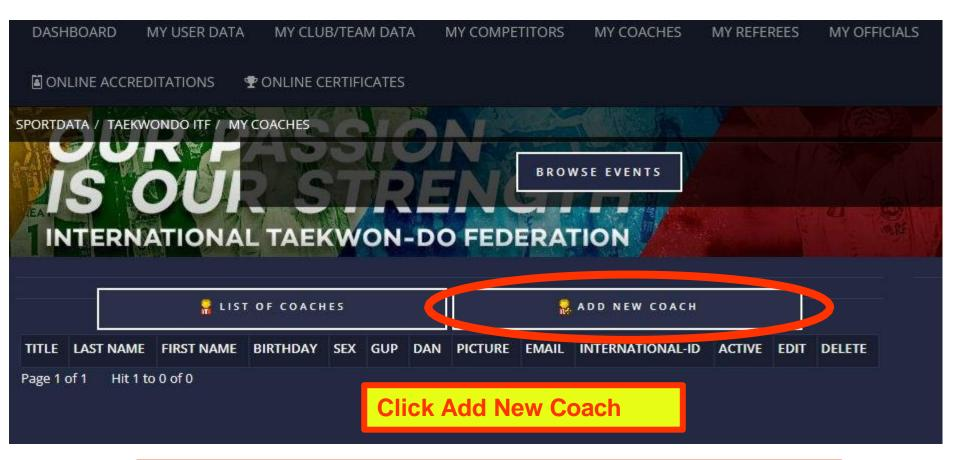
You can remove them from your Club. Click on the Delete trashcan icon.

NOTE: If you are re-using an existing club account, be sure to check that your competitors ranks are up to date!



#### Add Coaches and Photographers to your Club Account





Add Coach/Photographer data similar to Competitor data.

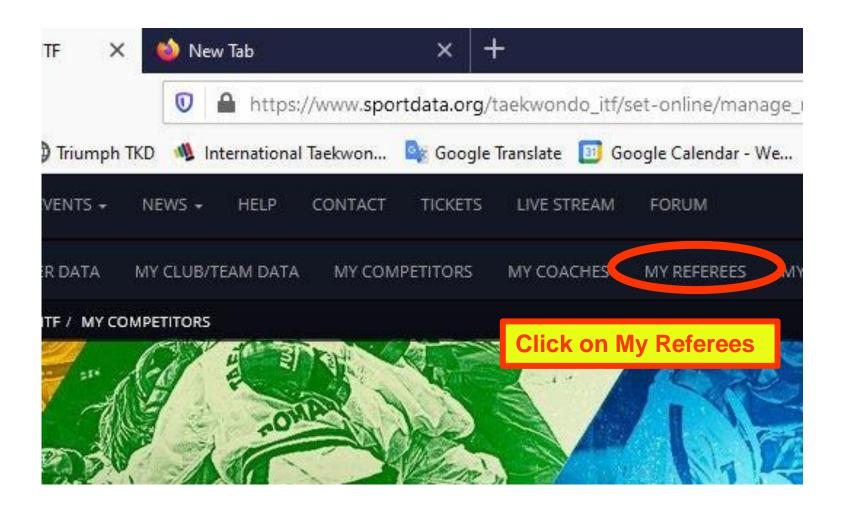
Must include Dan and International ID.

Save.

**Upload Photo as competitors.** 

Save and repeat for all Coaches.

#### Add Full-Time Umpires/Referees to your Club Account

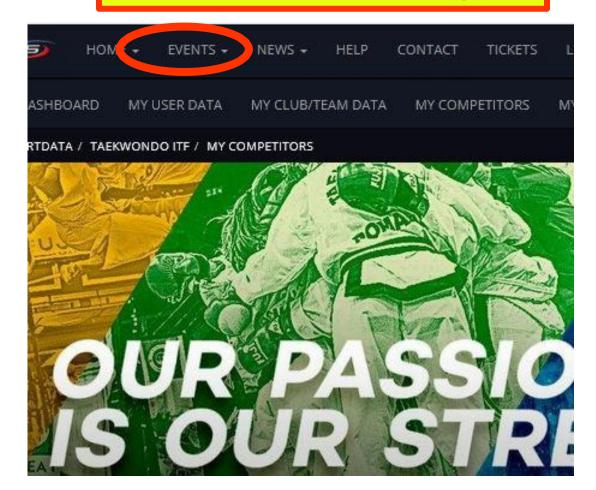


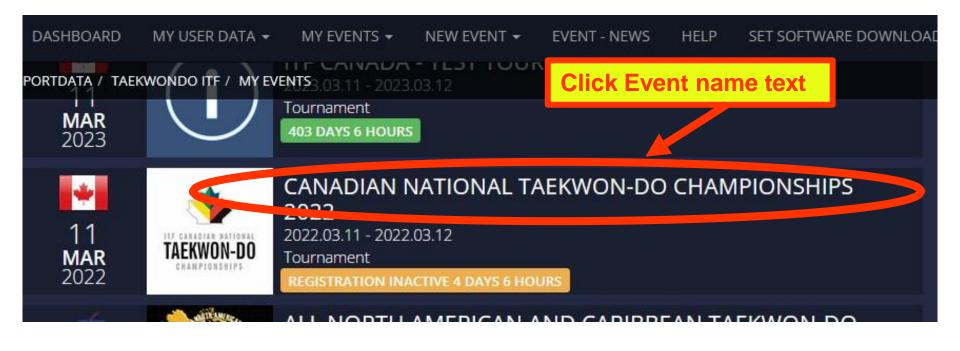
- Click Add New Referee
- Add Referee data similar to Coach data.
- Must include Dan and International ID.
- Save
- Upload Photo as competitors.
- Save and repeat for all Full-Time Umpires.

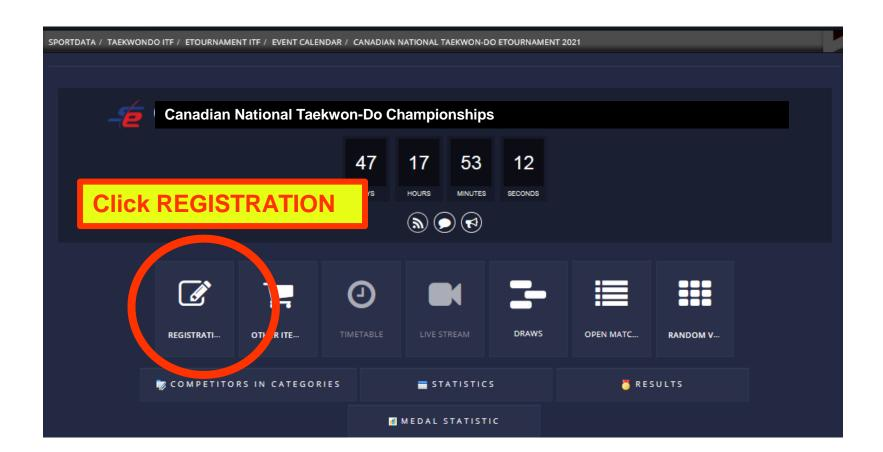
## 2. Register Individual Competitors for the Event.

**NOTE:** If you are re-using your Club Account from a past event, please be sure to update your competitors' rank, weight and height (go back to page 28).

#### Click EVENTS, then EVENTS again.





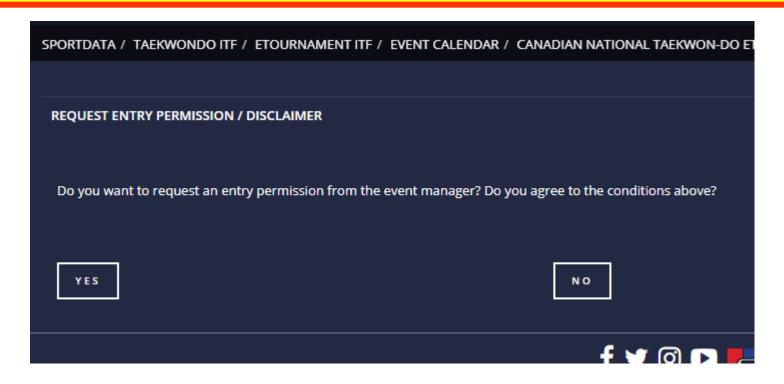


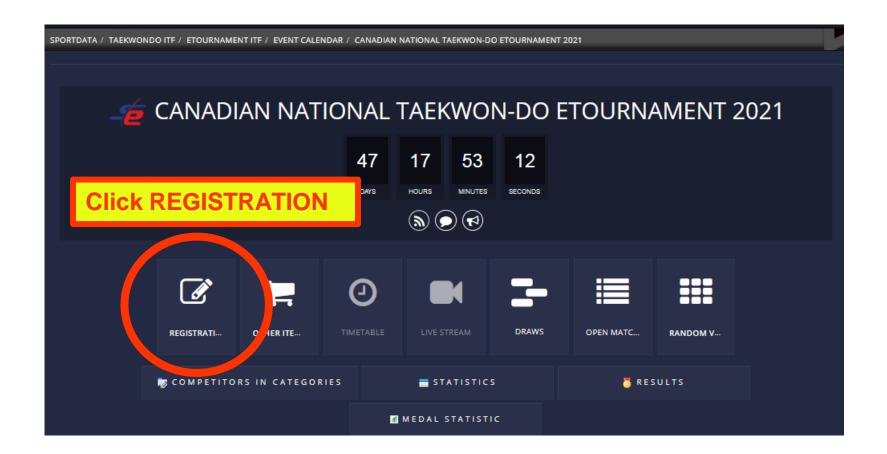
The first time you go to register for the event, you will get a message that your Club must be approved to enter the event.

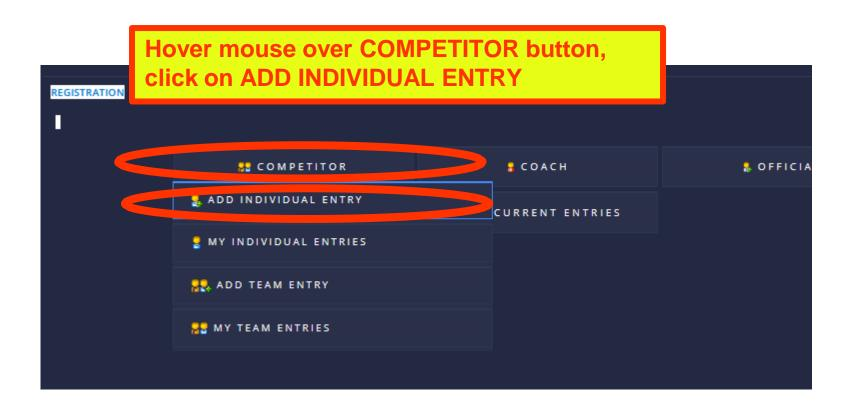
Carefully read the message, scroll down and Click "Yes".

Tournament Director will get a message and manually approve your Club to enter.

You will receive an email to notify you when approved. Come back to this step.







DASHBOARD MY USER DATA MY CLUB/TEAM DATA MY COMPETITORS MY COACHES MY REFEREES MY OFFICIALS MY EN

SPORTDATA / TAEKWONDO ITF / ETOURNAMENT ITF / EVENT CALENDAR / CANADIAN NATIONAL TAEKWON-DO ETOURNAMENT 2021 / ENTRIES

ALL NEW ENTRIES ON WAITING LIST

Attention: All new entries on waiting list

All entries will be first on a waiting list and have to be attended by the event manager. The event manager manually moves these entries to the list of official entries after they are approved and / or after paying the entry fee. If you have any questions please contact the event manager. (kreinelt@triumphtkd.com)

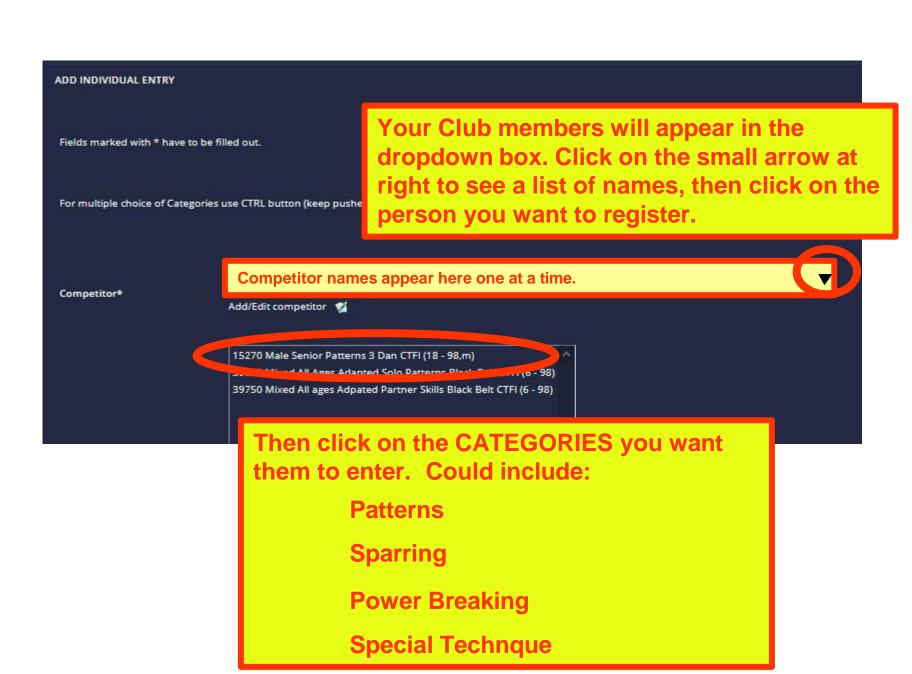
#### ADD INDIVIDUAL ENTRY

As written in the notice in pink highlight: All new entries will go to the "Waiting List". When all competitor fees have been fully paid, they will be moved off the waiting list into in the competition.

You can make or withdraw entries at any time up to the deadline.

IMPORTANT: We recommend you pay for all entries at the same time just before the deadline.

No refunds for withdrawals after payment is made.





Click save.

Now repeat for all your competitors.

# 3. Register Coaches and Photographers



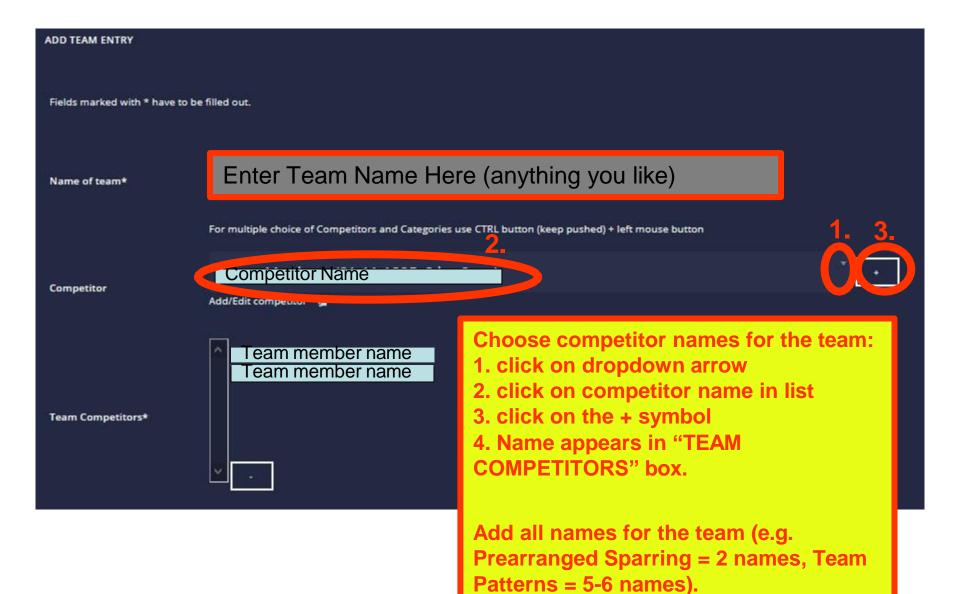


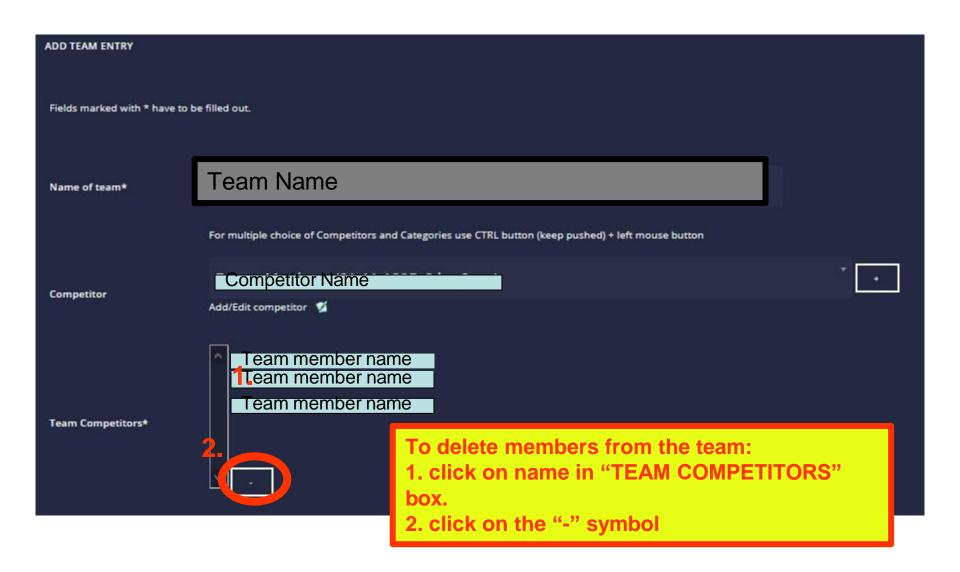
Each Club is allowed 1
Black Belt coach per
every 4 Black Belt
competitors, including
the Head Coach.

See Invitation document for details.

## 4. Register a Team for the Event

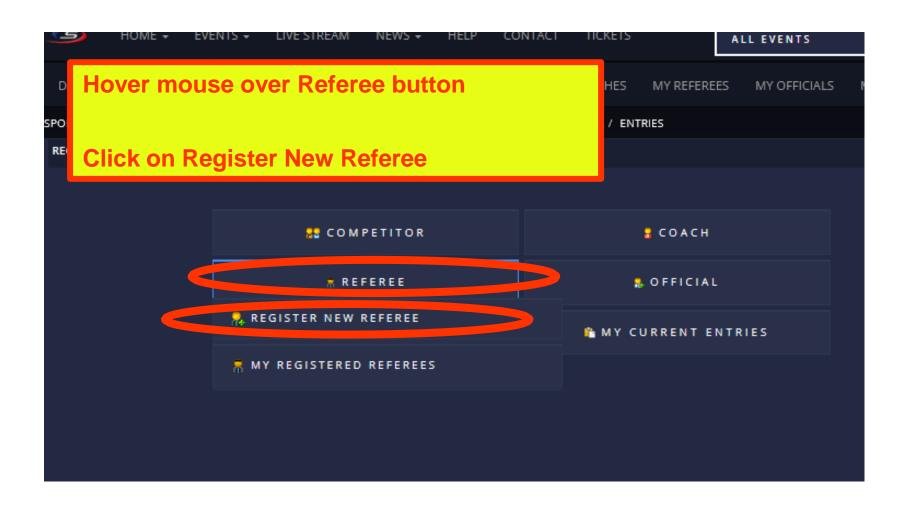


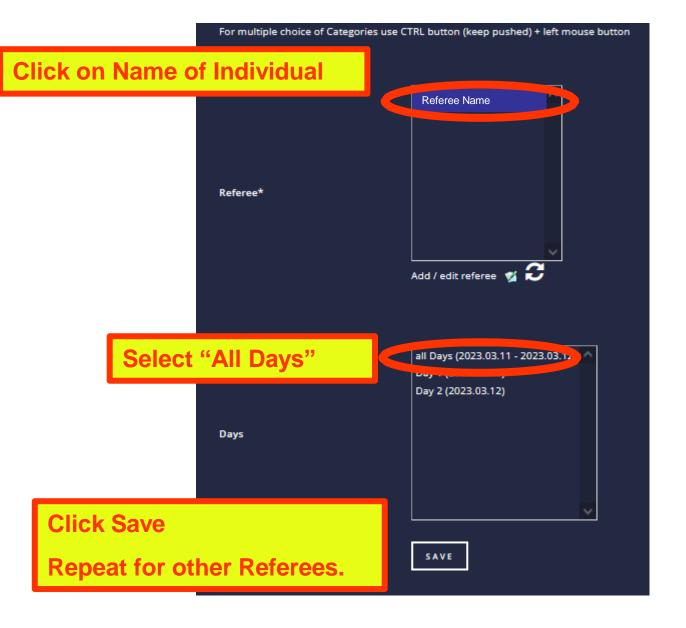






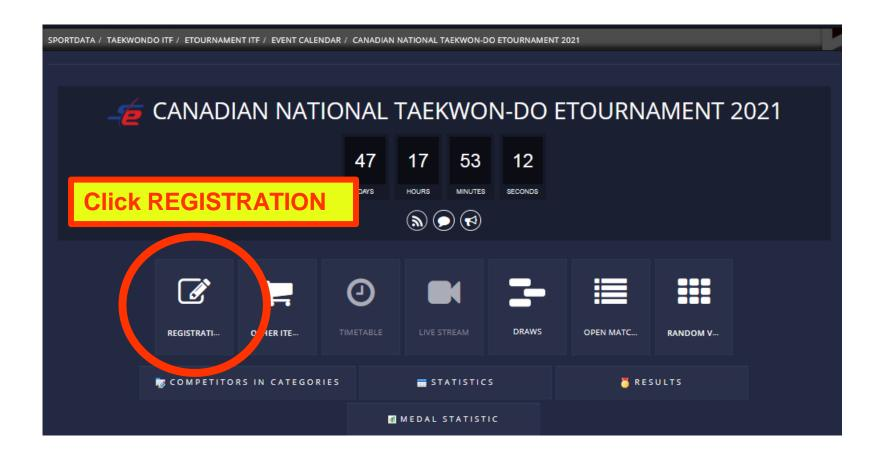
# 5. Register Full-Time Umpires/Referees

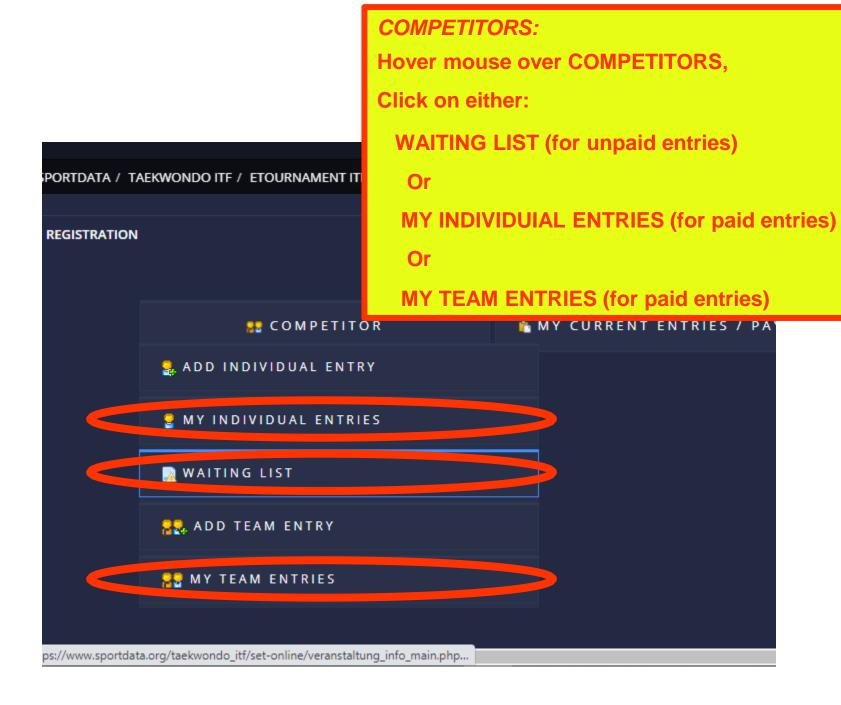




### 6. Delete Entries to the Event

- Individual and team entries,
   Coaches/Photographers and Umpires can be added or deleted at any time.
- Withdraw from waiting list or entries.
- Fees are not refunded for withdrawals after payment.

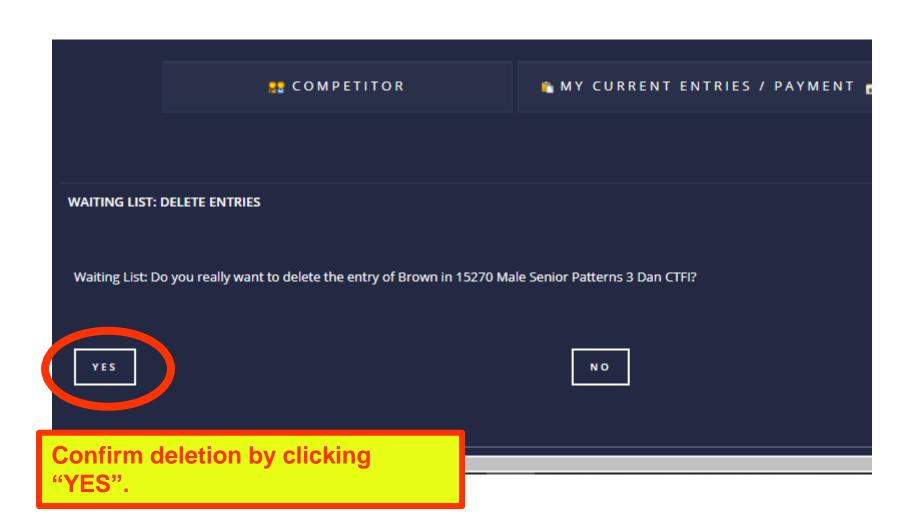




Your entries in the event are shown in a list.

To remove from entry in event, click on the small Trashcan icon for that competitor.

LAST NAME FIRST NAM	IE CATEGORIES	ENTRY FEE	TIME OF ENTRY	DELETE
Competitor	Name	15	2021-01-18 01:42:40	•
Competitor	Name	15	2021-01-18 01:42:42	•
Competitor	Name	15	2021-01-18 01:42:44	
age 1 of 1 Hit 1 to 3 of 3	Total entries: 3 Total entry fee: 45 EUR			
alculation of entry fees: Individual categories: Entry fe	e of categories x Number of Entries in Categories			



#### **DELETE COACHES OR REFEREES:**

Hover mouse over COACHES or REFEREES Click on either:

**WAITING LIST (for unpaid entries)** 

Or

MY REGISTERED COACHES / MY REGISTERED REFEREES (for paid entries)

**Display list of Coaches or Referees.** 

Select and delete Coaches or Referees.

Confirm deletion by clicking "YES".

### 4. Payment of Entry Fees

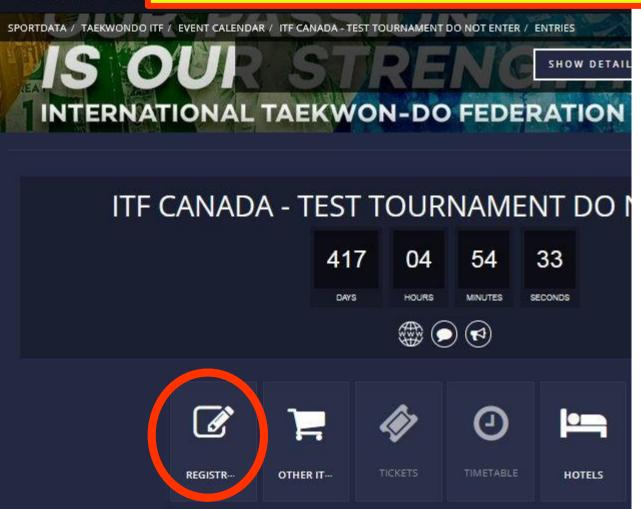
All new entries will go to the "Waiting List". When all competitor fees have been fully paid, they moved off the waiting list into in the competition.

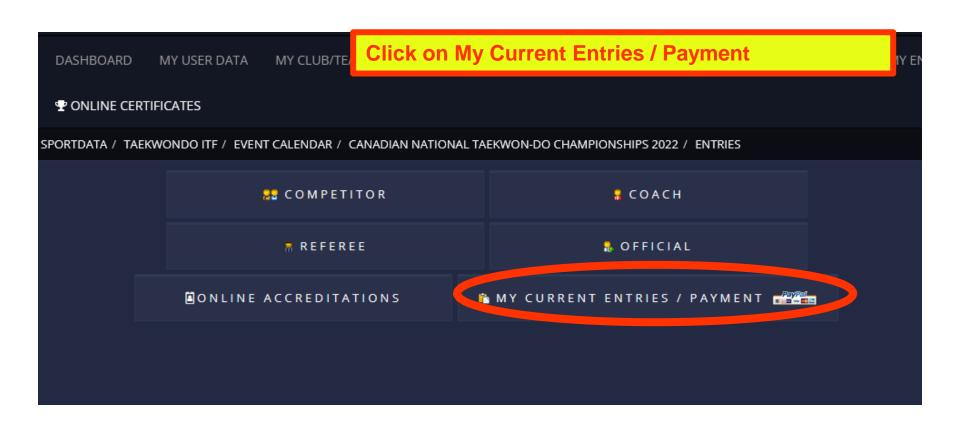
You can make entries at any time up to the deadline. We recommend you pay for all COMPETITORS and COACHES just before the deadline.

**COACHES** must make the payment for all competitors entered.

\*\*\*Remember to also send in the consent form (see following).\*\*\*







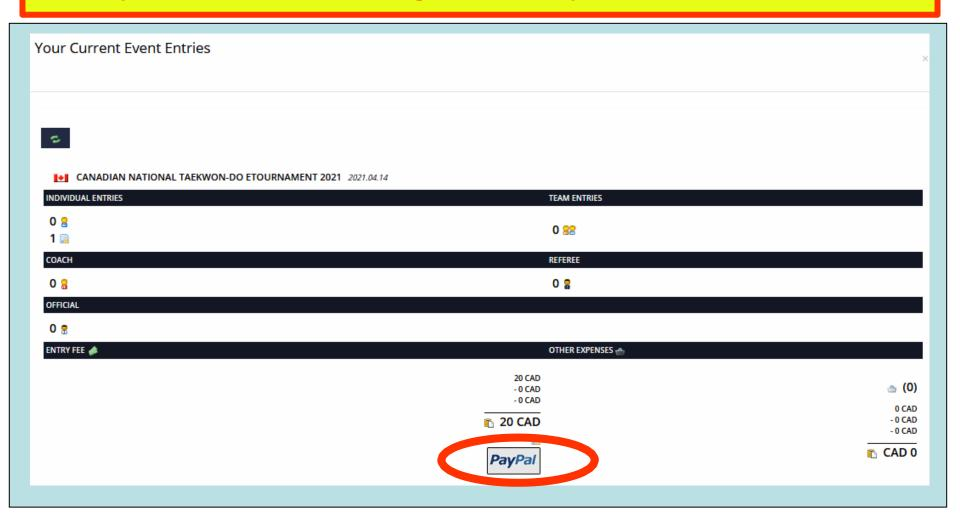
New window pops up showing your entries and the payment due.

Click on PayPAL button and you will go to the PayPal site for payment.

You will be allowed to pay from your PayPal account or directly by your credit or debit card.

PayPal will automatically inform SportData of your payment and you will receive an email of receipt.

Your competitors will move from the waiting list into the competition.



### \*\*\*LAST STEP - <u>COACH must send</u> Consent and Data Protection Forms\*\*\*

Competitors cannot participate in the event unless their Consent form is filed with the Tournament Director by the Registration Deadline.

- Download the "Declaration of Consent and Data Protection" form from the event "Downloads" page.
- Have each competitor/parent fill one in with <u>clear</u> printing and sign.
- Scan or photograph the form, give it a filename that includes the competitor name.
- Collect <u>all your forms</u> together and send by email to ITF of BC Tournament Director at: <u>tournament@itfofbc.org</u>
- Deadline is May 25, 2024 @ 23:00 Pacific Daylight time.

NOTE: Coaches are responsible for this – <u>do not</u> ask your competitors to send their own forms individually or they will be rejected.